# **S&P Global**Commodity Insights

# Plays & Basins North America

Leading source for commercial and strategic advisory, with expert forward-looking guidance into unconventional oil and gas development in the U.S. and Canada.

Plays & Basins North America provides critical judgment and authoritative perspectives with the most comprehensive forwardlooking analysis of oil and gas exploration and development in onshore unconventional plays in North America. The service supports the industry's play and basin level evaluation process by providing the outlook and guidance to address questions about competition, growth potential, portfolio priorities, business development opportunities, exploration activities and new venture strategies.

#### Expert Insights From The Service Enable You To

- Assess portfolio priorities with actionable expert guidance on play-level investment and operator competition
- Examine the drivers of onshore activity, both at company and play level with our regularly updated insights into value creation and operator performance
- Effectively disaggregate plays spatially, temporally, and distributionally
- Plan investment strategies in onshore North America
- Stay current with new exploitation trends

#### **Analytical Foundations**

- North America-based research team that is closely integrated with S&P's energy markets and technical teams
- Play analysis is grounded on S&P's industry leading databases, ensuring guidance and advisory can be traced to technical fundamentals
- Insights with play level forward looking supply outlooks that have rig based and market constrained production forecasts

## Make Smarter Decisions With On-Demand Advisory

- Leverage actionable insights from North America experts when prioritizing portfolio investment
- Understand each North
   American play's strategic
   importance to your competitors
- Access expert advisory around how changes in future North America supply will impact your development plans
- Engage in challenge sessions to consider the running room within each play, and evolution of costs, economics, and recoveries

### North America Play Coverage

Analyst insights on basin and play-level competition, valuecreation, and supply forecasts

#### **United States**

#### Appalachia/NE

- Marcellus
- Utica

#### ArkLaTex/Gulf Coast

- Eagle Ford
- Haynesville
- Cotton Valley

#### MidContinent

- SCOOP
- STACK

#### Permian

- Bone Spring
- Delaware Wolfcamp
- Midland Wolfcamp

#### **Rockies**

- Bakken
- Niobrara/Wattenberg
- Uinta
- Powder River Basin

#### **Smaller Plays**

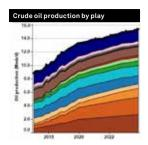
- Fayetteville
- Granite Wash
- Mississippian
- Pinedale

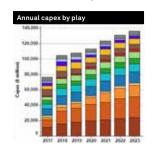
#### Canada

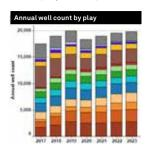
- Cardium
- Duvernay
- Montney
- Spirit River
- Viking

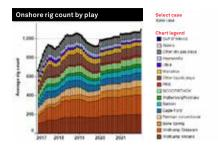
#### **Key Play Analytics**

An online interactive data visualization tool for analysis and evaluation of plays and operators









#### **Deliverables**

#### Turning expert led insights into actionable decisions


- Quarterly supply forecasts (reports and accompanying xls files with underlying data) including comprehensive views and scenario analysis of operator strategy, investor expectations, global commodity markets, midstream and service sector capacity, and play trend analysis
- Semi-annual updates to North America unconventional play workbooks (reports and accompanying xls files with underlying data)
- Ad hoc coverage of legacy and emerging plays
- Memos catered to clients with upstream interest or exposure including operator strategy and activity, recent mergers and acquisitions, above-ground issues, and leading-edge data analysis
- Key Play Analytics, online interactive visualization for analysis and evaluation of plays and operators critical elements in industry
- Access to analysts via webinars, events and onsite engagements
- Bi-weekly rig memos with detailed changes in rig activity by play and operator


#### **Access**

- Through our online application Connect<sup>™</sup> or directly to your company's internal data management tools through APIs
- Enterprise access

#### Turning analytics into expertise









Executive summary

Supply outlook

Breakeven economics

Operator type curves

#### **CONTACT US**

**The Americas EMEA Asia-Pacific** +1-877-863-1306 +44-20-7176-1234 +852-2533-3565

Copyright © 2022 by S&P Global Commodity Insights, a division of S&P Global Inc. All rights reserved. No content, including by framing or similar means, may be reproduced or distributed without the prior written permission of S&P Global Commodity Insights or its affiliates. The content is provided on an "as is" basis.